

Find us online at **leeandlow.com** • Open Book Blog **blog.leeandlow.com** • **f** ☑ ⑥ **★** @leeandlow

Biography Toolkit from Lee & Low Books copyright © 2025 LEE & LOW BOOKS. All rights reserved. Permission is granted to share and adapt for personal and educational use.

For questions, comments, and/or more information, please contact us at educators@leeandlow.com.

A Note For Teachers

Dear Educators,

We're thrilled to release this exclusive biography toolkit to pair alongside your instruction and facilitation of different biographies in the classroom. These activities are intended for any biography for young people. This toolkit is designed to be flexible and adaptable to your teaching needs. The resources are suggested activities and we encourage you to use this to complement your existing resources or lesson plans.

Visit us at www.leeandlow.com to view our expansive collection of biographies:

https://www.leeandlow.com/books/?type=books&search=biography.

Please share any feedback on how to improve our support for educators. We hope you enjoy this resource.

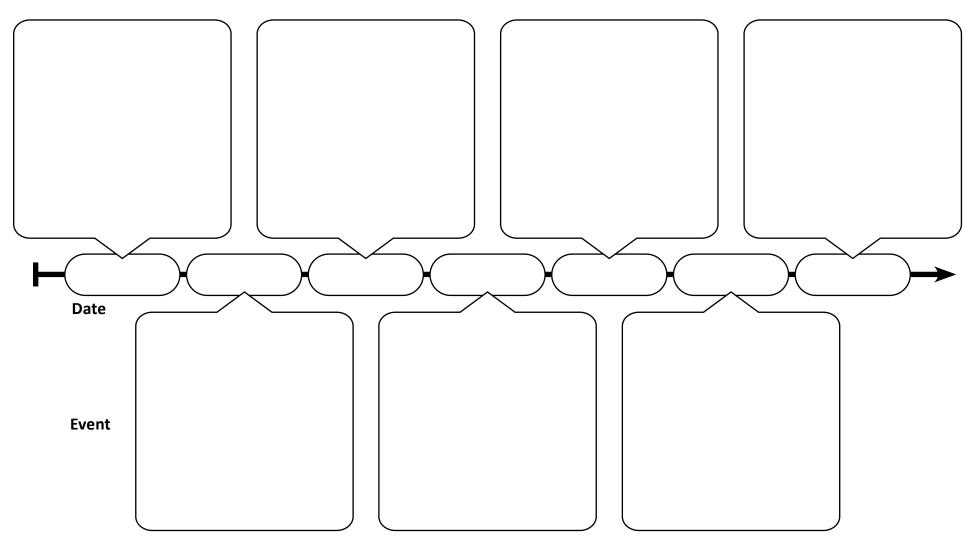
Happy reading!

With gratitude,
Lee & Low Books



Timeline: Create a timeline using key dates from the story.

Timeline Title: _____





Find us online at **leeandlow.com** • Open Book Blog **blog.leeandlow.com** • **f** ☑ ⑥ **★** @leeandlow

Venn Diagram Title:_ Label Label



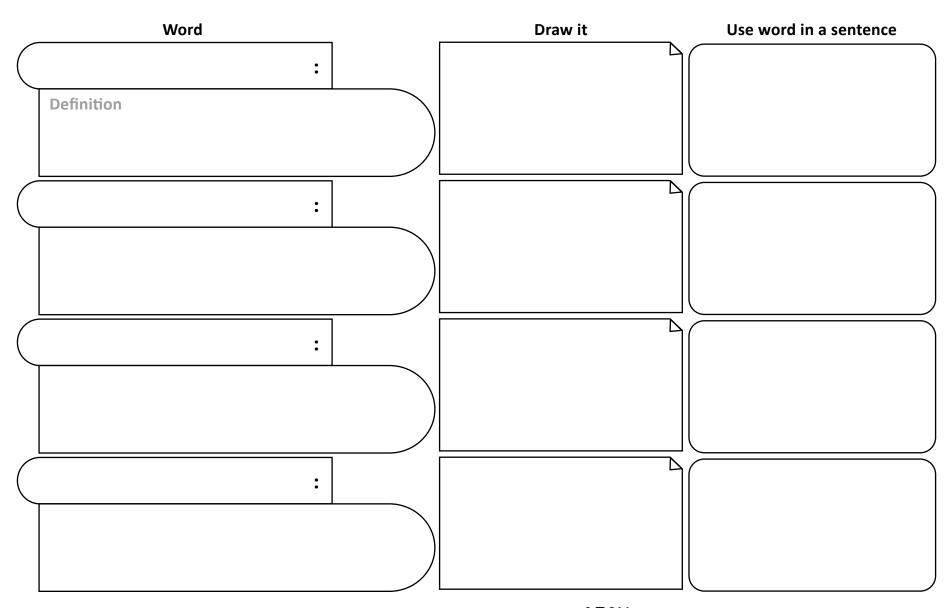
Find us online at **leeandlow.com** • Open Book Blog **blog.leeandlow.com** • **f** ☑ **③ ¥ @leeandlow**

KWL Chart: Before reading, jot down what you already know, what you wonder and then after reading, jot down what you learned from reading this story.

Topic: KNOW WONDER LEARN What I Think I Know What I Wonder What I Learned



Vocabulary dictionary: Write down key words from the story that will help your understanding during reading.







Character Traits Organizer: During the reading, jot down what trait(s) you observe from the main character(s). Support it with evidence from the story.

Character	Trait	Evidence



n interview with:	
Questions	
	?
	?
	?
	?

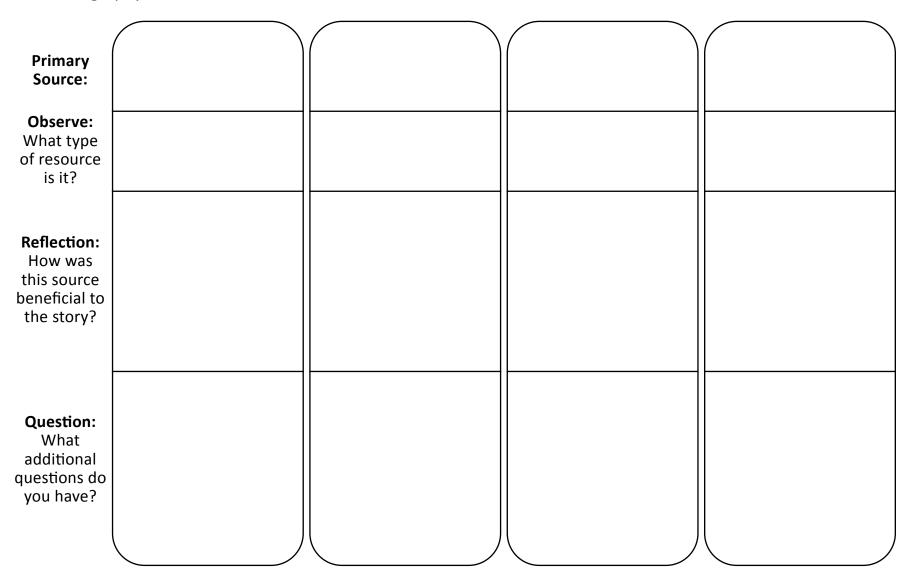


Author's Note Analysis: Reflect on the Author's Note and jot down your response.

•••••	••••••	••••••	•••••••••••••••••••••••••••••••••••••••
•••••			•••••••••••••••••••••••••••••••••••••••
•••••	•••••	••••••	•••••••••••••••••••••••••••••••••••••••
			······································
			•
•••••			•••••••••••••••••••••••••••••••••••••••
•••••			
•••••	••••••		•••••••••••••••••••••••••••••••••••••••
••••			
			•••••••••••••••••••••••••••••••••••••••




Author Sources: Conduct a resource analysis using the sources listed in the "Author's Sources" or Bibliography section.



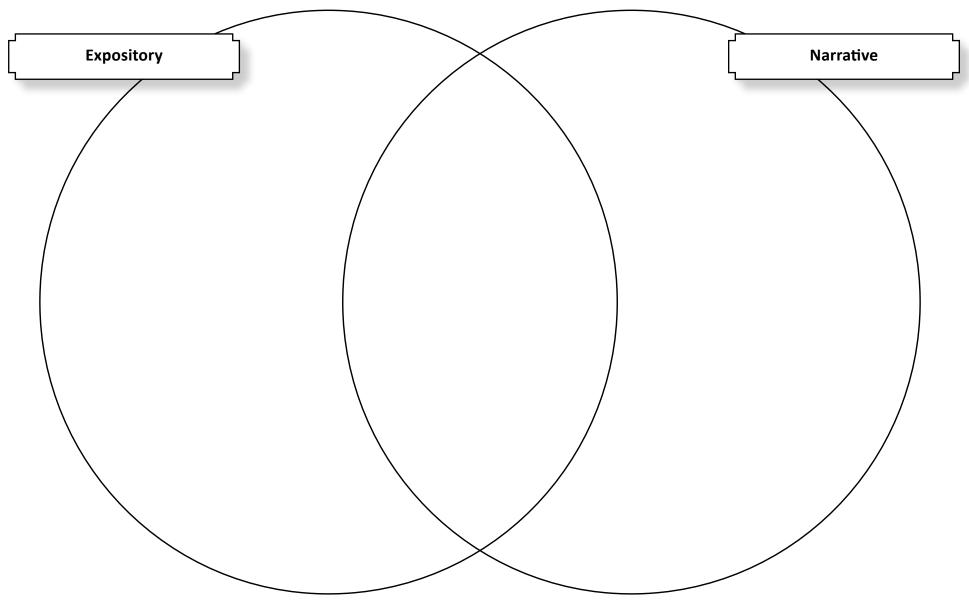


Text comparison: Analyze the difference and similarities between two texts.





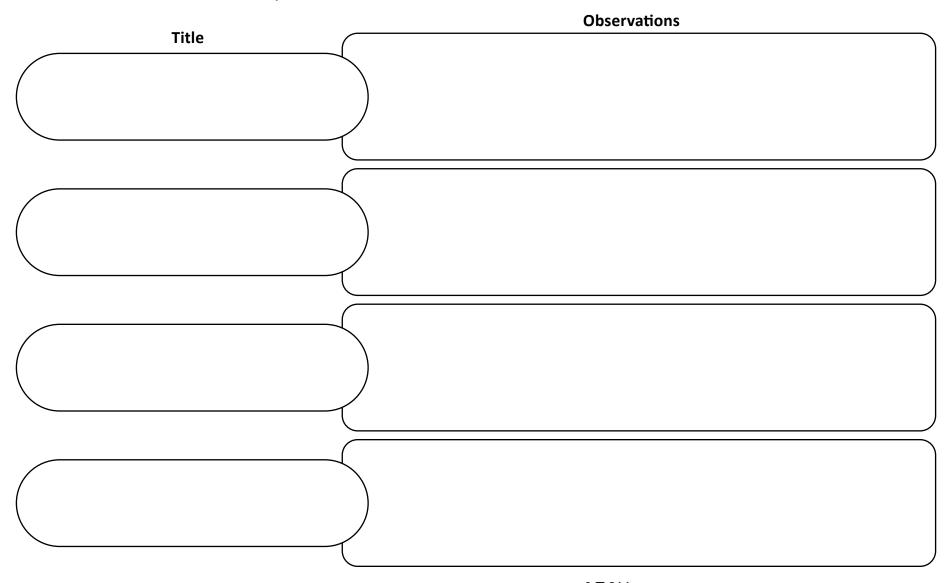
Expository nonfiction vs narrative nonfiction: Compare and contrast the different formats on the same topic.





Find us online at leeandlow.com • Open Book Blog blog.leeandlow.com • f ☑ ⑧ ¥ @leeandlow

Illustrator Study: Visit the illustrator's website and examine the illustrations from their other works. Are they similar? Different? Jot down your observations from each of their works below.



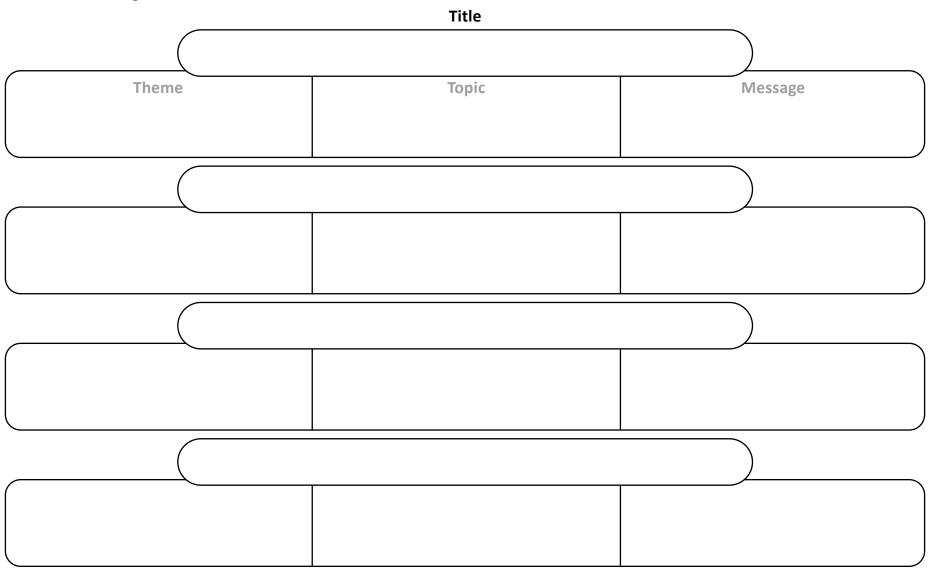


Illustrator Interview: Draft questions that you would like to ask the illustrator.

An interview with	
Questions	
	?
	?
	?
	?
	?



Author Study: Investigate other titles by the author. What themes do their books have? What topics? What is their message across books?





Essay: Write an essay about the impact this story and/or person had.

•	
	•••••••••••••••••••••••••••••••••••••••
`	



Letter Writing: Write a letter to the author describing what you learned from the book.

Dear	,	Date	
	,		
Sincerely,			




Quote unpacking: Reflect on a quote you resonated with the most from the story.

	luote:	
Reflection or significance of quote:	Illustrate Quote:	



Title		 Rating
	Summary:	



Lesson learned:



